Bradshaw ward

Area map



Population

11,900

56,490,000 people in England

Rounded to the nearest 100 people

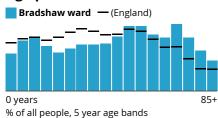
Number of households

5,200

23,436,100 households in England

Rounded to the nearest 100 households

Age profile



Sex

Bradshaw ward (England)

Female **52.1%** (51.0%)

Male 47.9% (49.0%)

% of all people

Legal partnership status

Bradshaw ward (England)

Never married and never registered a civil partnership 28.7% (37.9%)

Married or in a registered civil partnership **51.6%** (44.7%)

Separated, but still legally married or still legally in a civil partnership 1.8% (2.2%)

Divorced or civil partnership dissolved

9.5% (9.1%)

Widowed or surviving civil partnership partner 8.2% (6.1%)

% of people aged 16 years and over

Country of birth

Bradshaw ward (England)

Born in the UK 94.8% (82.6%)

Born outside the UK 5.2% (17.4%)



% of all people

Passports held

Bradshaw ward (England)

UK passport **85.1%** (76.6%)

Non-UK passport 3.0% (10.2%)

No passport held 11.9% (13.2%)

% of all people

Length of residence in the UK

Bradshaw ward (England)

Born in the UK 94.8% (82.6%)

10 years or more **3.9%** (10.1%)

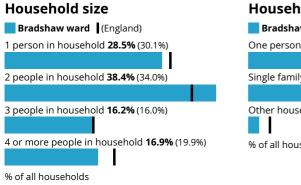
5 years or more, but less than 10 years **0.8%** (3.0%)

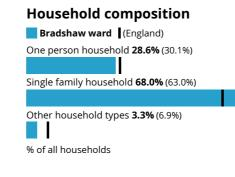
2 years or more, but less than 5 years

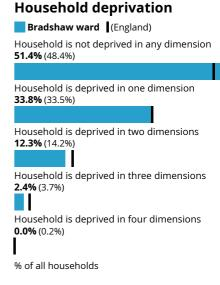
0.4% (2.3%)

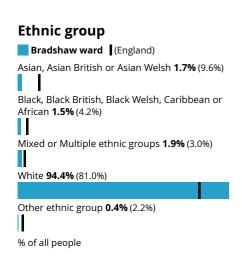
Less than 2 years **0.1%** (1.9%)


% of all people

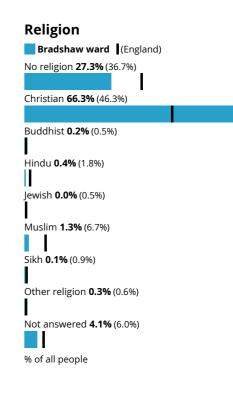


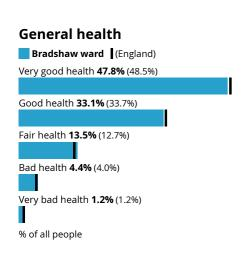


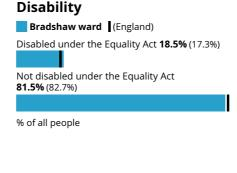


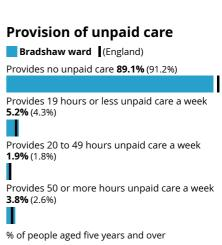


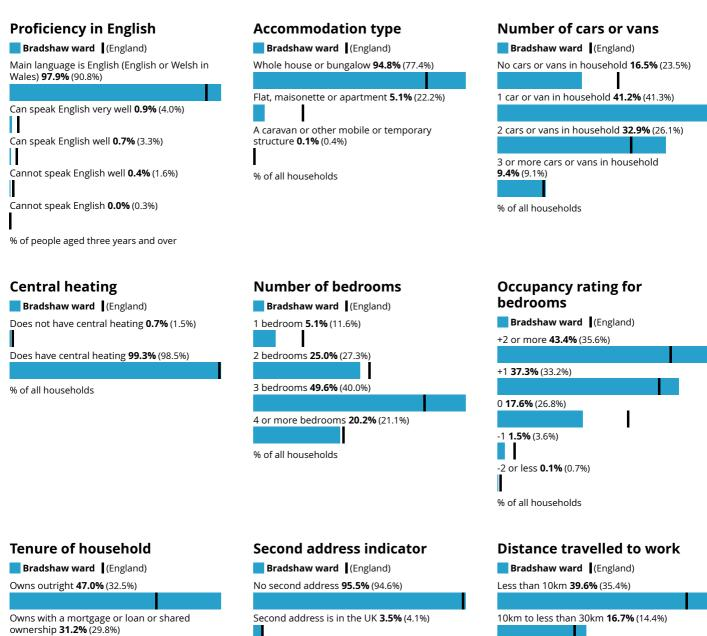





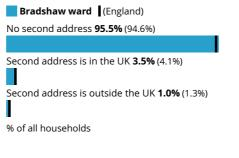












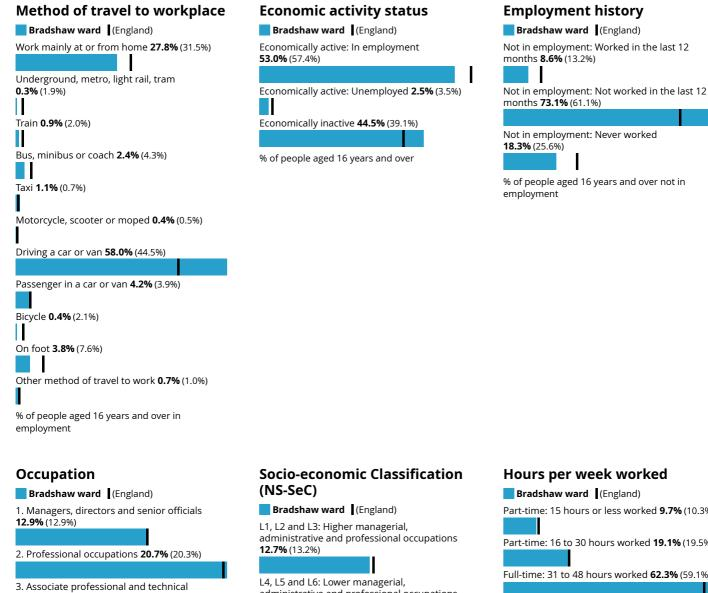
30km and over **1.5%** (4.3%)

Other 14.5% (14.5%)

employment

Works mainly from home 27.8% (31.5%)

% of people aged 16 years and over in



occupations 15.2% (13.3%)

10.8% (9.3%)

9.0% (9.3%)

7.6% (7.5%)

5.6% (6.9%)

employment

4. Administrative and secretarial occupations

5. Skilled trades occupations 10.5% (10.2%)

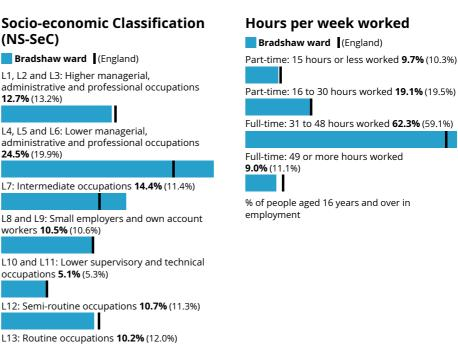
7. Sales and customer service occupations

8. Process, plant and machine operatives

9. Elementary occupations 7.7% (10.5%)

% of people aged 16 years and over in

6. Caring, leisure and other service occupations



L14.1 and L14.2: Never worked and long-term

unemployed 7.1% (8.5%)

L15: Full-time students 4.6% (7.7%)

% of people aged 16 years and over

Highest level of qualification students Bradshaw ward (England) No qualifications **15.5%** (18.1%) Level 1, 2 or 3 qualifications 40.3% (39.9%) Apprenticeship **7.9%** (5.3%) Level 4 qualifications and above 33.8% (33.9%) Other qualifications 2.5% (2.8%) % of people aged 16 years and over

Source: Office for National Statistics - Census 2021

Schoolchildren and full-time

Bradshaw ward (England)

Student **17.2%** (20.4%)

Not a student **82.8%** (79.6%)

% of people aged five years and over