Halliwell ward

Area map



Population

16,500

people

56,490,000 people in England

Rounded to the nearest 100 people

Number of households

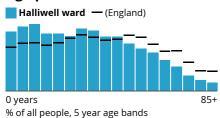
6,000

households

23,436,100 households in England

Rounded to the nearest 100 households

Age profile



Sex

Halliwell ward (England)

Female 50.1% (51.0%)

Male 49.9% (49.0%)

% of all people

Legal partnership status

Halliwell ward (England)

Never married and never registered a civil partnership **38.4%** (37.9%)

Married or in a registered civil partnership **46.0%** (44.7%)

Separated, but still legally married or still legally in a civil partnership **2.5%** (2.2%)

\i. . - . - .

Divorced or civil partnership dissolved **8.3%** (9.1%)

Widowed or surviving civil partnership partner **4.9%** (6.1%)

% of people aged 16 years and over

Country of birth

Halliwell ward (England)

Born in the UK **67.0%** (82.6%)

Born outside the UK 33.0% (17.4%)

% of all people

Passports held

Halliwell ward (England)

UK passport **72.6%** (76.6%)

Non-UK passport 14.4% (10.2%)

No passport held **13.0%** (13.2%)

% of all people

Length of residence in the UK

Halliwell ward (England)

Born in the UK **66.9%** (82.6%)

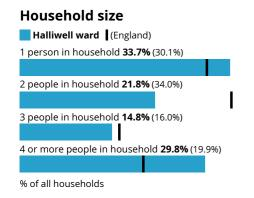
10 years or more **18.2%** (10.1%)

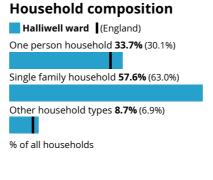
5 years or more, but less than 10 years **6.2%** (3.0%)

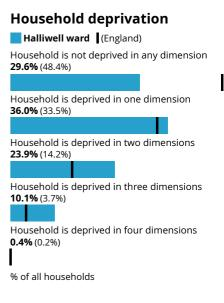
2 years or more, but less than 5 years **4.8%** (2.3%)

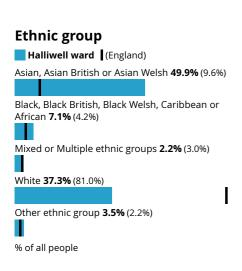
Less than 2 years **3.8%** (1.9%)


% of all people

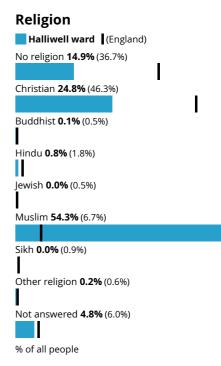


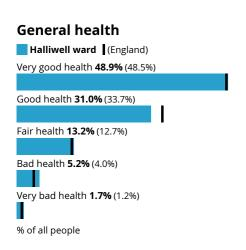





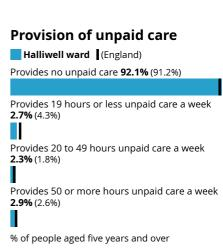


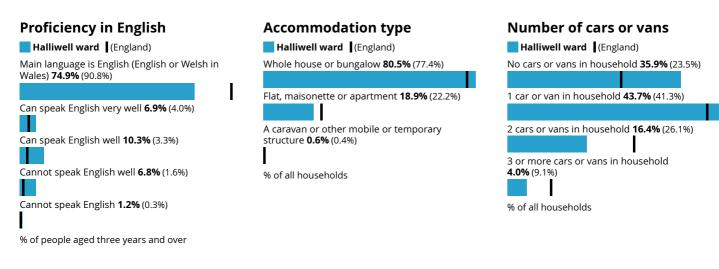


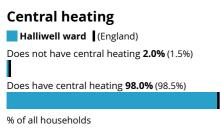


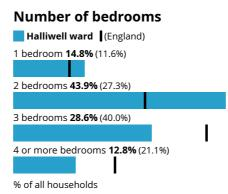


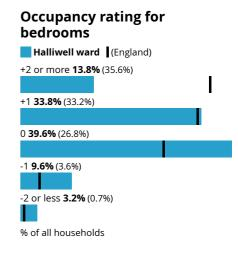


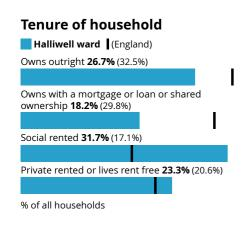


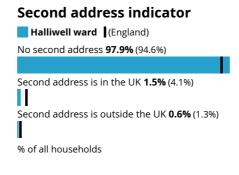


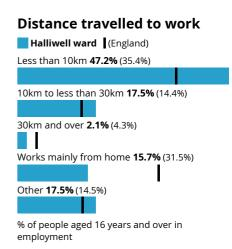


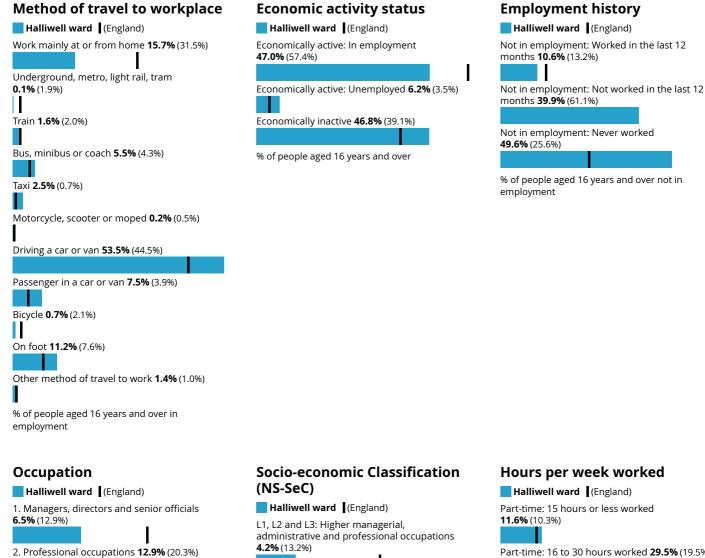












3. Associate professional and technical

4. Administrative and secretarial occupations

5. Skilled trades occupations 7.8% (10.2%)

7. Sales and customer service occupations

8. Process, plant and machine operatives

9. Elementary occupations 17.4% (10.5%)

% of people aged 16 years and over in

6. Caring, leisure and other service occupations

occupations 8.4% (13.3%)

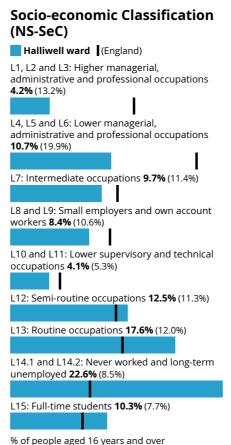
8.6% (9.3%)

10.3% (9.3%)

15.3% (7.5%)

12.9% (6.9%)

employment





Highest level of qualification students Halliwell ward (England) No qualifications **31.6%** (18.1%) Level 1, 2 or 3 qualifications **39.7%** (39.9%) Apprenticeship 4.2% (5.3%) Level 4 qualifications and above 20.6% (33.9%) Other qualifications 3.9% (2.8%) % of people aged 16 years and over

Source: Office for National Statistics - Census 2021

Schoolchildren and full-time

Halliwell ward (England) Student **27.5%** (20.4%)

Not a student **72.5%** (79.6%)

% of people aged five years and over