Horwich North ward

Area map



Population 14,100

296,000 people in Bolton Rounded to the nearest 100 people

Number of households 6,500 households

118,800 households in Bolton Rounded to the nearest 100 households

Legal partnership status

Horwich North ward (Bolton)

Never married and never registered a civil partnership **35.4%** (36.6%)

Married or in a registered civil partnership **44.3%** (45.6%)

Separated, but still legally married or still legally in a civil partnership **2.4%** (2.4%)

Divorced or civil partnership dissolved **10.9%** (9.1%)

Widowed or surviving civil partnership partner **7.0%** (6.4%)

% of people aged 16 years and over

Length of residence in the UK

Horwich North ward (Bolton)

Born in the UK **94.8%** (83.1%)

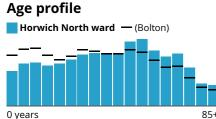
10 years or more **3.3%** (9.2%)

5 years or more, but less than 10 years **0.8%** (3.0%)

2 years or more, but less than 5 years **0.8%** (2.7%)

Less than 2 years **0.3%** (1.9%)

% of all people



% of all people, 5 year age bands

Sex

Horwich North ward (Bolton)

Female **51.4%** (50.7%)

Male **48.6%** (49.3%)

% of all people

Country of birth

Horwich North ward (Bolton) Born in the UK **94.8%** (83.1%)

Born outside the UK **5.2%** (16.9%)

% of all people

Passports held

Horwich North ward (Bolton) UK passport 82.2% (77.6%)

Non-UK passport **3.3%** (8.6%)



% of all people

Household size

Horwich North ward (Bolton) 1 person in household 33.8% (30.7%)

2 people in household 36.2% (31.0%)

3 people in household **15.6%** (16.2%)

4 or more people in household 14.4% (22.1%)

% of all households

Household composition

Horwich North ward (Bolton) One person household 33.8% (30.7%)

Single family household 62.8% (63.5%)

Other household types 3.4% (5.8%)

% of all households

National identity

Household deprivation

Horwich North ward (Bolton)

Household is not deprived in any dimension 48.1% (43.2%)

Household is deprived in one dimension **32.9%** (34.1%)

Household is deprived in two dimensions 14.6% (17.2%)

Household is deprived in three dimensions 4.3% (5.3%)

Household is deprived in four dimensions 0.1% (0.3%)

% of all households

Religion

Horwich North ward (Bolton)

No religion 34.6% (25.8%)

Christian 57.0% (47.0%)

Buddhist 0.4% (0.2%)

Hindu 0.9% (2.0%)

Jewish 0.1% (0.1%)

Muslim 1.6% (19.9%)

Sikh 0.0% (0.1%)

Other religion 0.6% (0.3%)

Not answered 4.8% (4.6%)

% of all people

Provision of unpaid care

Horwich North ward (Bolton) Provides no unpaid care 90.2% (90.6%)

Provides 19 hours or less unpaid care a week 5.0% (4.1%)

Provides 20 to 49 hours unpaid care a week 1.9% (2.1%)

Provides 50 or more hours unpaid care a week 2.9% (3.1%)

% of people aged five years and over

Ethnic group

Horwich North ward (Bolton) Asian, Asian British or Asian Welsh 2.7% (20.1%) Black, Black British, Black Welsh, Caribbean or African **0.6%** (3.8%) Mixed or Multiple ethnic groups 1.6% (2.2%) White 94.6% (71.9%)

Other ethnic group 0.5% (1.9%)

% of all people

Disability

Horwich North ward (Bolton)

Disabled under the Equality Act 20.9% (18.1%)

Not disabled under the Equality Act **79.1%** (81.9%)

% of all people

General health

Horwich North ward (Bolton) Very good health 45.4% (48.0%)

Good health **34.1%** (32.7%)

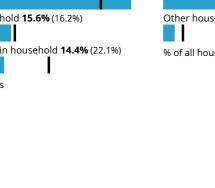
Fair health 14.0% (13.1%)

Bad health **5.0%** (4.7%)

Very bad health **1.5%** (1.4%)

% of all people





Proficiency in English

Horwich North ward (Bolton) Main language is English (English or Welsh in Wales) 97.5% (89.1%)

Can speak English very well 1.1% (3.4%) Can speak English well 0.9% (4.3%) Cannot speak English well 0.4% (2.7%) Cannot speak English 0.1% (0.5%) % of people aged three years and over

Central heating

Horwich North ward (Bolton)

Does not have central heating 1.2% (1.5%)

Does have central heating 98.8% (98.5%)

% of all households

Accommodation type

Horwich North ward (Bolton) Whole house or bungalow 85.2% (86.6%)

Flat, maisonette or apartment 14.7% (13.3%)

A caravan or other mobile or temporary structure 0.1% (0.1%)

% of all households

Number of bedrooms

3 bedrooms 43.4% (41.7%)

4 or more bedrooms 17.9% (16.5%)

% of all households

Tenure of household

Horwich North ward (Bolton)

Owns outright 37.3% (33.2%)

Owns with a mortgage or loan or shared ownership 29.2% (28.7%)

Social rented 17.4% (19.8%)

Private rented or lives rent free **16.2%** (18.2%)

% of all households

Second address indicator

Horwich North ward (Bolton) No second address 95.9% (96.6%)

Second address is in the UK 3.4% (2.7%)

Second address is outside the UK 0.7% (0.7%)

% of all households

Number of cars or vans

Horwich North ward (Bolton) No cars or vans in household 22.2% (24.8%) 1 car or van in household **42.1%** (42.8%) 2 cars or vans in household 27.9% (25.2%) 3 or more cars or vans in household 7.8% (7.2%) % of all households

Occupancy rating for bedrooms

Horwich North ward (Bolton) +2 or more 37.8% (29.9%) +1 37.6% (36.6%) 0 22.7% (27.8%) -1 **1.8%** (4.5%) -2 or less **0.2%** (1.3%) % of all households

Distance travelled to work

Horwich North ward (Bolton) Less than 10km 38.3% (42.4%)

10km to less than 30km 16.2% (15.9%)

30km and over 2.6% (2.2%)

Works mainly from home 28.5% (23.6%)

Other 14.4% (16.0%)

% of people aged 16 years and over in employment

Horwich North ward (Bolton) 1 bedroom **9.2%** (9.5%) 2 bedrooms 29.5% (32.3%)

Method of travel to workplace

Horwich North ward (Bolton) Work mainly at or from home **28.4%** (23.6%)

Underground, metro, light rail, tram **0.1%** (0.1%)

Train **0.8%** (1.3%)

Bus, minibus or coach **3.5%** (3.8%)

Taxi **0.9%** (2.1%)

Motorcycle, scooter or moped **0.3%** (0.3%)

Driving a car or van **52.5%** (54.1%)

Passenger in a car or van 3.9% (5.4%)

Bicycle **0.9%** (0.8%)

On foot **7.9%** (7.4%)

Other method of travel to work **0.8%** (1.1%)

% of people aged 16 years and over in employment

Occupation

Horwich North ward (Bolton)

1. Managers, directors and senior officials **12.6%** (10.6%)

2. Professional occupations **19.4%** (16.9%)

3. Associate professional and technical occupations **14.7%** (12.0%)

4. Administrative and secretarial occupations **9.8%** (9.9%)

5. Skilled trades occupations 10.6% (10.1%)

6. Caring, leisure and other service occupations **8.7%** (9.9%)

7. Sales and customer service occupations **8.2%** (9.7%)

8. Process, plant and machine operatives **6.3%** (9.2%)

9. Elementary occupations **9.6%** (11.8%)

% of people aged 16 years and over in employment

Economic activity status

Horwich North ward Bolton) Economically active: In employment 56.6% (54.0%)

Economically active: Unemployed **3.1%** (3.9%)

Economically inactive **40.3%** (42.1%)

% of people aged 16 years and over

Employment history

Horwich North ward (Bolton)

Not in employment: Worked in the last 12 months **10.5%** (10.9%)

Not in employment: Not worked in the last 12 months **68.2%** (55.7%)

Not in employment: Never worked **21.4%** (33.3%)

. .

% of people aged 16 years and over not in employment

Socio-economic Classification (NS-SeC)

Horwich North ward (Bolton)

L1, L2 and L3: Higher managerial, administrative and professional occupations **12.4%** (9.3%)

L4, L5 and L6: Lower managerial, administrative and professional occupations **22.0%** (17.4%)

L7: Intermediate occupations 13.1% (12.0%)

L8 and L9: Small employers and own account workers **9.0%** (9.5%)

L10 and L11: Lower supervisory and technical occupations **6.0%** (5.2%)

L12: Semi-routine occupations **11.6%** (12.0%)

L13: Routine occupations **13.0%** (14.6%)

L14.1 and L14.2: Never worked and long-term unemployed **8.3%** (12.6%)

L15: Full-time students **4.5%** (7.3%)

% of people aged 16 years and over

Hours per week worked

Horwich North ward (Bolton)

Part-time: 15 hours or less worked 9.0% (9.3%)


Part-time: 16 to 30 hours worked **18.9%** (22.1%)

Full-time: 31 to 48 hours worked **63.3%** (60.4%)

Full-time: 49 or more hours worked **8.8%** (8.1%)

% of people aged 16 years and over in employment

Highest level of qualification



% of people aged 16 years and over

Source: Office for National Statistics - Census 2021

Schoolchildren and full-time students

Horwich North ward (Bolton) Student 16.0% (22.4%) Not a student 84.0% (77.6%)

% of people aged five years and over