Horwich North ward

Area map



Population

14,100

56,490,000 people in England

Rounded to the nearest 100 people

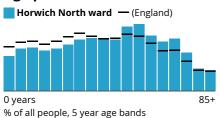
Number of households

6,500

23,436,100 households in England

Rounded to the nearest 100 households

Age profile



Sex

Horwich North ward (England)

Female **51.4%** (51.0%)

Male 48.6% (49.0%)

% of all people

Legal partnership status

Horwich North ward (England)

Never married and never registered a civil partnership **35.4%** (37.9%)

Married or in a registered civil partnership **44.3%** (44.7%)

Separated, but still legally married or still legally in a civil partnership **2.4%** (2.2%)

Divorced or civil partnership dissolved 10.9% (9.1%)

Widowed or surviving civil partnership partner 7.0% (6.1%)

% of people aged 16 years and over

Country of birth

Horwich North ward (England)

Born in the UK 94.8% (82.6%)

Born outside the UK 5.2% (17.4%)



Passports held

Horwich North ward (England)

UK passport 82.2% (76.6%)

Non-UK passport 3.3% (10.2%)

No passport held **14.5%** (13.2%)

% of all people

Length of residence in the UK

Horwich North ward (England)

Born in the UK 94.8% (82.6%)

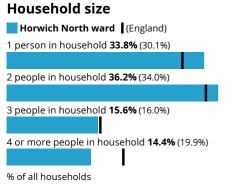
10 years or more **3.3%** (10.1%)

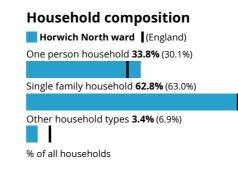
5 years or more, but less than 10 years **0.8%** (3.0%)

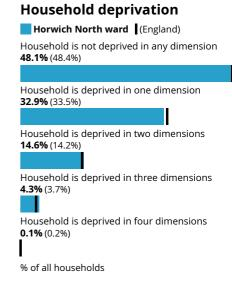
2 years or more, but less than 5 years

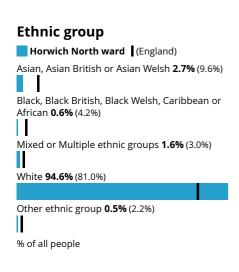
Less than 2 years 0.3% (1.9%)

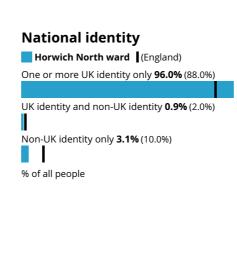
% of all people

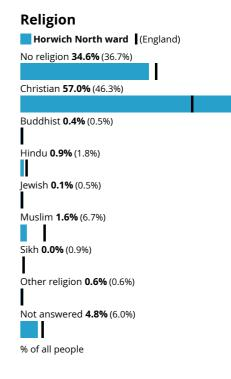


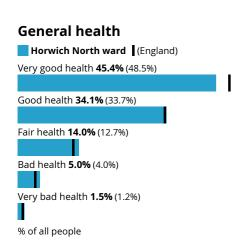




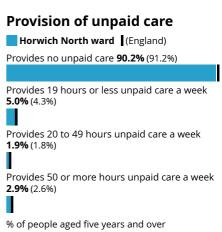


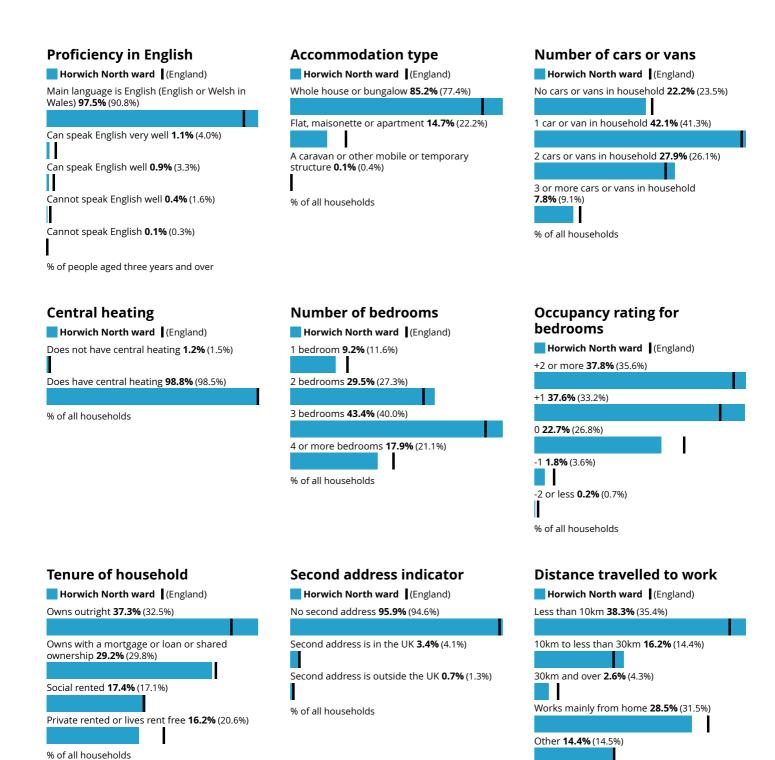






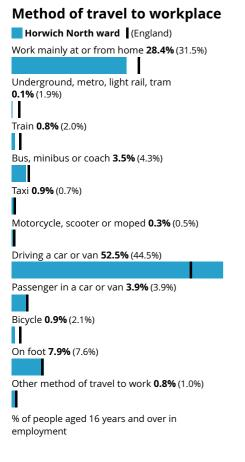


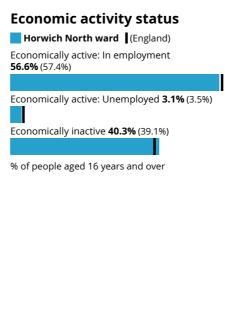


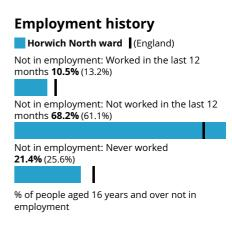


% of people aged 16 years and over in

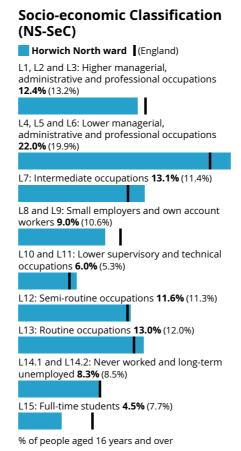
employment













Highest level of qualification Horwich North ward (England) No qualifications 17.9% (18.1%) Level 1, 2 or 3 qualifications 40.5% (39.9%) Apprenticeship 7.5% (5.3%) Level 4 qualifications and above 32.0% (33.9%) Other qualifications 2.1% (2.8%) % of people aged 16 years and over

Source: Office for National Statistics - Census 2021

Schoolchildren and full-time students

Horwich North ward (England)

Student **16.0%** (20.4%)

Not a student **84.0%** (79.6%)

% of people aged five years and over