### South neighbourhood

### Area map



### **Population**

51,000

peopl

**56,490,000** people in England

Rounded to the nearest 100 people

### **Number of households**

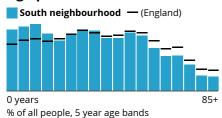
19,700

households

23,436,100 households in England

Rounded to the nearest 100 households

### Age profile



### Sex

South neighbourhood (England)

Female 51.0% (51.0%)

Male 49.0% (49.0%)

% of all people

### Legal partnership status

South neighbourhood (England)

Never married and never registered a civil partnership **40.8%** (37.9%)

Married or in a registered civil partnership **40.8%** (44.7%)

Separated, but still legally married or still legally in a civil partnership **2.7%** (2.2%)

Divorced or civil partnership dissolved **9.5%** (9.1%)

Widowed or surviving civil partnership partner **6.1%** (6.1%)

% of people aged 16 years and over

### **Country of birth**

South neighbourhood (England)

Born in the UK **83.4%** (82.6%)

Born outside the UK 16.6% (17.4%)



### **Passports held**

South neighbourhood (England)

UK passport **75.5%** (76.6%)

Non-UK passport 8.8% (10.2%)

No passport held **15.7%** (13.2%)

% of all people

### Length of residence in the UK

South neighbourhood (England)

Born in the UK **83.4%** (82.6%)

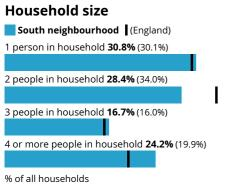
10 years or more **9.1%** (10.1%)

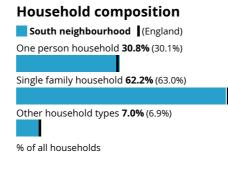
5 years or more, but less than 10 years **2.8%** (3.0%)

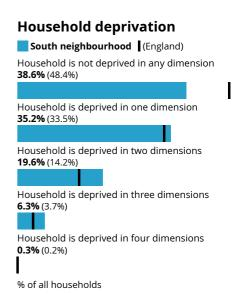
2 years or more, but less than 5 years **2.6%** (2.3%)

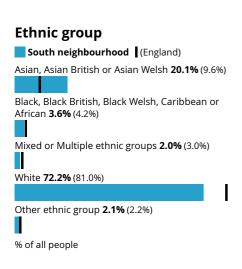
Less than 2 years **2.1%** (1.9%)


% of all people

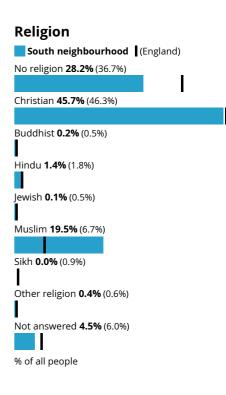


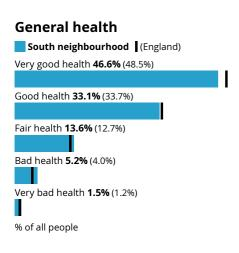


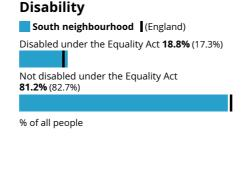


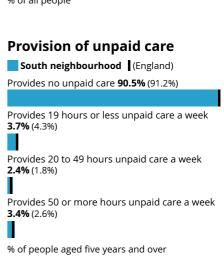


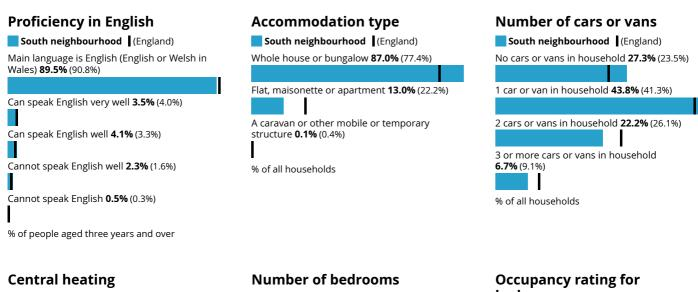









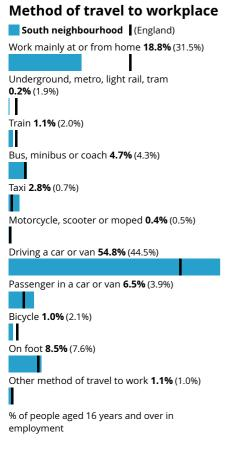






% of all households

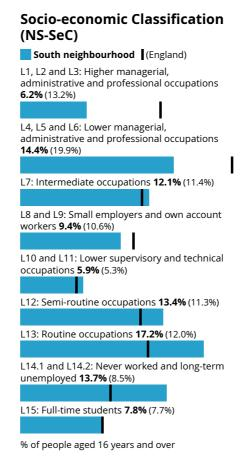




# South neighbourhood (England) Economically active: In employment 54.6% (57.4%) Economically active: Unemployed 4.2% (3.5%) Economically inactive 41.2% (39.1%) % of people aged 16 years and over









## Highest level of qualification South neighbourhood (England) No qualifications 25.4% (18.1%) Level 1, 2 or 3 qualifications 43.3% (39.9%) Apprenticeship 6.4% (5.3%) Level 4 qualifications and above 22.1% (33.9%) Other qualifications 2.9% (2.8%) % of people aged 16 years and over

Source: Office for National Statistics - Census 2021

## Schoolchildren and full-time students

South neighbourhood (England)

Student **24.1%** (20.4%)

Not a student **75.9%** (79.6%)

% of people aged five years and over